Goldman Sachs Global Millennials Equity Portfolio

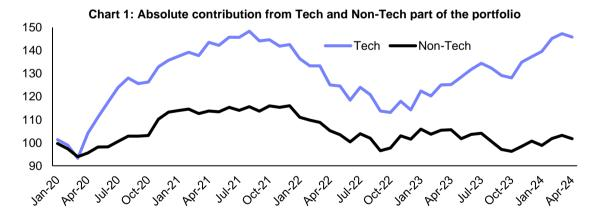
From Headwinds To Tailwinds

The Goldman Sachs Global Millennials Equity Portfolio has had a strong start to 2024, outperforming its MSCI ACWI Growth benchmark by +477 bps to the end of April.

Whilst the high technology exposure of the portfolio has continued its strong performance – particularly from companies benefitting from the AI boom – other parts of the portfolio, which faced headwinds and lagged in 2023, are now also being propelled by tailwinds that are boosting performance.

Goldman Sachs Global Millennials Equity Portfolio (I Acc. Share Class, Net of Fees, USD)					
Periods Ending 30-Apr-2024	Portfolio Net Returns (%)	MSCI ACWI Growth ¹ (%)	Net Excess Return (bps)	MSCI World ² (%)	Net Excess Return (bps)
YTD 2024	10.3	5.6	+477	4.8	+551
Last 1 Year	17.8	22.2	-432	18.3	-50
Last 3 Years	-6.2	3.5	-973	5.6	-1,187
Last 5 Years	8.8	11.8	-307	10.4	-167
Since Inception (Feb 1st, 2016)	11.8	13.1	-128	11.4	+37

The main headwind faced by the portfolio in the last couple of years has been the failure of interest rate-sensitive consumer areas of the market to participate in the market rally, which has been principally driven by the technology sector. In fact, as the technology exposure of the portfolio, in aggregate, has surged back to previous highs, the non-technology half has failed to get going - shackled by concerns around consumer spending patterns and inflation in the West and, in the East, the fate of China.



However, in the first few months of 2024, these shackles are being shaken off and the portfolio is getting into its stride.

Past performance does not predict future returns and does not guarantee future results, which may vary. Source: Goldman Sachs Asset Management, FactSet and MSCI as of April 2024. The returns shown above are for the Institutional Accumulation share class (net of fees in USD). Inception Date: February 01, 2016. 1 MSCI ACWI Growth is the official benchmark for the portfolio. 2 MSCI World returns have been presented only for comparison purposes. 3 All periods greater than one year are annualized. Net performance reflects the deduction of all fees and expenses that a client or investor has paid or would have paid in connection with the investment adviser's investment advisory services to the relevant portfolio, including, advisory fees, advisory fees paid to underlying investment vehicles, and payments by the investment adviser for which the client or investor reimburses the investment adviser. Net performance does not reflect the exclusion of custodian fees paid to a bank or other third-party organization for safekeeping funds and securities. Returns less than 12 months are cumulative, not annualized.

This is a marketing communication published by Goldman Sachs Asset Management B.V. ("GSAM B.V.") and intended for MiFID professional investors only. Please refer to the fund documentation before making any final investment decisions. The prospectus, the Key Information Document (KID) or UK Key Investor Information Document (KIID) (as applicable), information on sustainability-related aspects of the fund (such as the SFDR classification), and other legally required documents relating to the fund (containing information about the fund, the costs and the risks involved) are available on www.gsam.com/responsible-investing (section Documents) in the relevant languages of the countries where the fund is registered or notified for marketing purposes. Information about investor rights and collective redress mechanisms are available on www.gsam.com/responsible-investing (section Policies & Governance).

Tailwinds

Technology

Whilst the wave of enthusiasm for technology names lifted all boats in 2023, only the sturdiest vessels have continued to stay afloat in 2024. For companies whose shares had previously benefitted from the feeding frenzy around Artificial Intelligence (AI), any failure of earnings or guidance to match the hype, resulted in a sinking ship.

In the Goldman Sachs Global Millennials Equity Portfolio, we have focused on the large, primary enablers of the Al boom, within our 'Digital Components' subtheme. With the likes of Nvidia, TSMC and AMD, the positive impact of Al innovation on earnings is more transparent, and we can be confident that such companies have the financial capacity and pricing power to absorb the upfront cost of continuing innovation in this space.

We estimate that approximately 35% of the portfolio represents companies likely to benefit from the demand for AI services and infrastructure, and that this segment of the portfolio generated just over 50% of the portfolio's outperformance in the four months to end April 2024.

China Recovery

Although representing less than 10% of the portfolio by value, China was a major headwind for the portfolio in 2023. Due to a combination of economic and geopolitical woes, China significantly underperformed all other major emerging and developed markets. For the portfolio, with exposure only to consumer names, it was the reticence of the Chinese consumer to spend – both at home and abroad – that hindered performance. In February 2024, this changed.

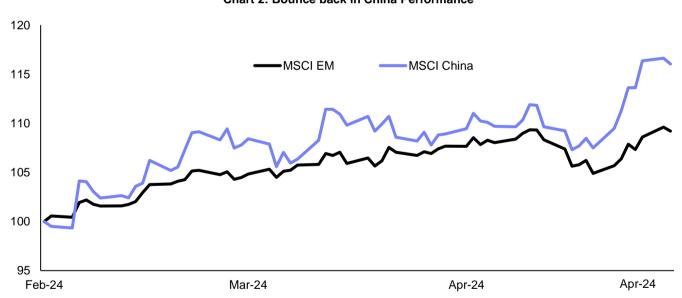


Chart 2: Bounce back in China Performance

Some indications that the Chinese economy was stabilising appeared to trigger a recognition that the market had been oversold and many Chinese names staged a dramatic recovery. For instance, having fallen by 20% by February 1st, shares in food-delivery giant Meituan then doubled to the end of April.

By the end of April, the portfolio's exposure to Emerging Markets had made a significant contribution to the outperformance, largely attributable to holdings in China and India.

Source: Goldman Sachs Asset Management and MSCI as of April 2024. The economic and market forecasts presented herein are for informational purposes as of the date of this presentation. There can be no assurance that the forecasts will be achieved. Please see additional disclosures at the end of this presentation. These examples are for illustrative purposes only and are not actual results. If any assumptions used do not prove to be true, results may vary substantially.

Adapting Consumer

The most intractable headwind for the portfolio has been a deterioration in the consumer environment – actual or anticipated - caused by higher interest rates and inflation. Adding to consumer caution since the pandemic has been the attrition of savings accumulated during the pandemic era which had fuelled a post-pandemic consumer 'spending revenge' - before inflation spoiled the party.

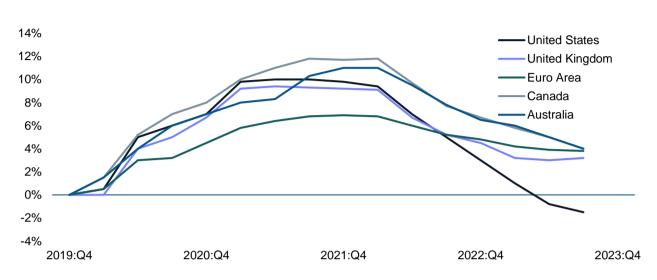


Chart 3: Savings from the Pandemic are Declining

Source: 3 - de Soyres, Moore and Ortiz 2023 and IMF staff Calculations. These examples are for illustrative purposes only.

However, history has shown that young people in particular, are both irrepressible and highly adaptable consumers. With less to spend, young people will spend differently – but spend they will.

We have adapted and recalibrated the portfolio accordingly, focussing on companies likely to benefit from a more price conscious Millennial consumer and companies better able to withstand an environment of higher rates and continued economic uncertainty. For instance, younger peoples' appetite for dining out may not have diminished, but companies with lower pricing points such as Chipotle Mexican Grill and CAVA may better capture that share of the consumer wallet than before. Equally, areas of proven resilience in tough economic times, such as beauty and luxury, remain an important part of our consumer exposure.

With strong earnings delivery in Q1 2024, a number of the recent additions to the consumer segment of the portfolio proved their ability to prosper in the current environment, and performed well.

Remaining Headwinds

A small number of holdings in the portfolio within the utilities (renewable energy) and real estate (digital tower service) sectors remained repressed by the higher interest rate regime. These two sectors have behaved as 'bond proxies' and generally underperformed, irrespective of the operating performance of many of the companies that comprise them. Whilst we have recalibrated holdings within these areas to reflect the changed environment, the long-term secular growth trends that underpin our holdings remain intact; we would expect any improvement in the interest rate regime to unlock significant value in these areas.

Portfolio holdings and/or allocations shown above are as of the date indicated and may not be representative of future investments. The holdings and/or allocations shown may not represent all of the portfolio's investments. Future investments may or may not be profitable. The economic and market forecasts presented herein are for informational purposes as of the date of this presentation. There can be no assurance that the forecasts will be achieved. Please see additional disclosures at the end of this presentation. There is no guarantee that objectives will be met.

Portfolio Trades

Buys

Security (Theme: Sub-theme)	Rationale
CAVA (Consumption: Experiences)	Mediterranean fast casual diet space offering strong value proposition in the fast-growing diet space
E.L.F. Beauty (Consumption: Health & Wellness)	One of the fastest growing scaled mass cosmetic brand offering prestige quality products at low price points
Shopify (Digital Services: eCommerce)	Leading software provider of commerce powering more than 10% of US Commerce with a large merchant base of loyal subscribers
Kweichow Moutai (Lifestyle: Health & Wellness)	Leading premium liquor maker in Maotai with strong volume growth and brand proposition for premium consuming class
Tencent Music Entertainment (Digital Services: Digital Entertainment & Gaming)	Market leader in China's online music industry and is poised for growth as the online music business has a decade-long growth opportunity

Sells

Security (Theme: Sub-theme)	Rationale
NAVER (Digital Services: eCommerce)	Market position deteriorating with limited industry growth due to high eCommerce penetration rates in the region
LocaWeb (Digital Services: eCommerce)	Mis-executed on the back of too many acquisitions, leading to trouble of integration. Lost conviction due complications and risk over the medium term
ARM (Digital Enablers: Digital Components)	Reached target price, with the company passing our comfort zone on valuation
Bumble (Digital Services: Social Media)	Online dating space has struggled to grow overall users as there is a generational shift happening where Gen Z is less inclined to use dating apps and they prefer more organic, more group-oriented experiences

Source: Goldman Sachs Asset Management as of April 2024. Portfolio holdings and/or allocations shown above are as of the date indicated and may not be representative of future investments. The holdings and/or allocations shown may not represent all of the portfolio's investments. Future investments may or may not be profitable.

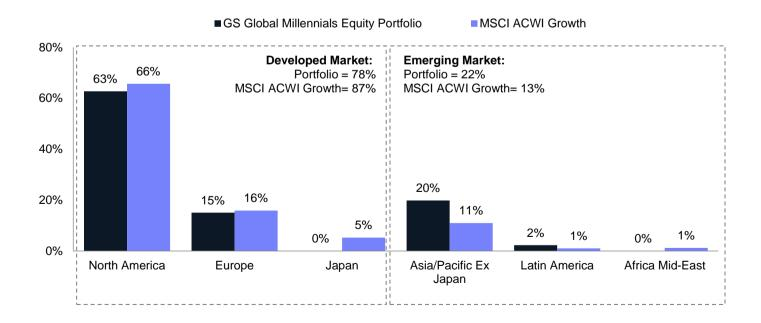
Performance Attribution - YTD April 2024

Top Contributors	Ending Weight (%)	Relative Contribution (bps)	Top Detractors	Ending Weight (%)	Relative Contribution (bps)
Apple	3.2	+113	EDP Renovaveis	1.1	-66
Jio Financial Services	1.6	+77	Nike	2.4	-53
Meta Platforms	6.0	+74	American Tower Corporation	1.5	-50
TSMC	5.5	+68	Ulta Beauty	1.7	-42
CTS Eventim	1.5	+45	Foot Locker	0.5	-34
Walt Disney	2.7	+41	Davide Campari Milano	1.8	-32
Amazon	8.5	+36	MercadoLibre	2.3	-31
Meituan	1.7	+35	Budweiser Brewing	0.7	-31
Ball Corporation	1.9	+30	Electronic Arts	1.9	-29
Alphabet	7.8	+29	Live Nation Entertainment	2.3	-28

Past performance does not predict future returns and does not guarantee future results, which may vary. Returns less than 12 months are cumulative, not annualized. Allocations as of April 30, 2024. The investment manager may change the allocations over time. Allocations may not be representative of current or future investments.

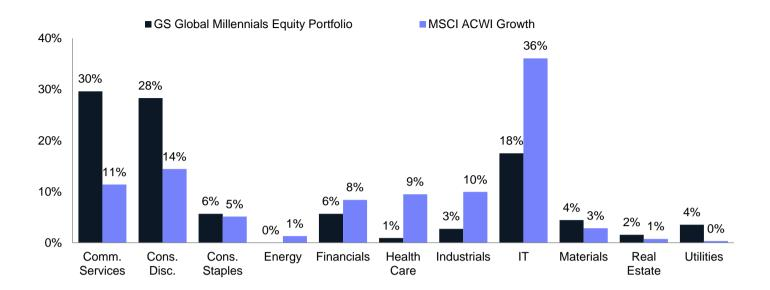
Portfolio Positioning - April 2024

Regional Allocation



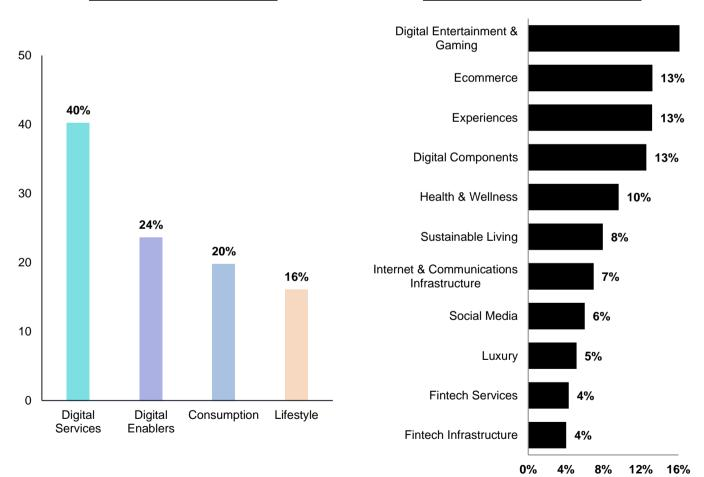
Source: Goldman Sachs Asset Management and MSCI as of April 2024. Portfolio holdings and/or allocations shown above are as of the date indicated and may not be representative of future investments. The holdings and/or allocations shown may not represent all of the portfolio's investments. Future investments may or may not be profitable.

Sector Allocation



Portfolio Allocation - Themes

Portfolio Allocation - Sub-Themes



Source: Goldman Sachs Asset Management and MSCI as of April 2024. Portfolio holdings and/or allocations shown above are as of the date indicated and may not be representative of future investments. The holdings and/or allocations shown may not represent all of the portfolio's investments. Future investments may or may not be profitable.

APPENDIX

Goldman Sachs Global Millennials Equity Portfolio Class I Shares (Acc.)

Rolling periods performance:

Periods	Net Portfolio Performance (%)	MSCI ACWI Growth (%)	Net Excess Returns (bps)	MSCI World (%)	Net Excess Returns (bps)
05/2023 - 04/2024	17.9	22.2	-433	18.4	-50
05/2022 - 04/2023	-7.1	2.5	-954	3.2	-1,026
05/2021 - 04/2022	-24.8	-11.5	-1,327	-3.5	-2,126
05/2020 - 04/2021	72.4	49.6	+2,279	45.3	+2,708
05/2019 - 04/2020	7.2	5.6	+164	-4.0	+1,123
05/2018 - 04/2019	15.1	8.0	+710	6.5	+861
05/2017 - 04/2018	12.5	17.8	-521	13.2	-68
05/2016 - 04/2017	21.2	14.6	+654	14.7	+651

Calendar Year Performance:

Periods	Net Portfolio Performance (%)	MSCI ACWI Growth ¹ (%)	Net Excess Returns (bps)	MSCI World ² (%)	Net Excess Returns (bps)
2023	22.2	33.2	-1,100	23.8	-157
2022	-38.7	-28.6	-1,008	-18.1	-2,055
2021	8.3	17.1	-883	21.8	-1,355
2020	56.0	33.6	+2,244	15.9	+4,013
2019	36.3	32.7	+360	27.7	+865
2018	-5.6	-8.1	+251	-8.7	+309
2017	27.0	30.0	-298	22.4	+462
2016 (Feb – Dec)	10.2	10.9	-75	14.3	-419

Past performance does not predict future returns and does not guarantee future results, which may vary.

Source: Goldman Sachs Asset Management, MSCI; Inception Date: 1st Feb 2016. MSCI ACWI Growth is the official benchmark for the portfolio. MSCI World returns have been presented only for comparison purposes. Net performance reflects the deduction of all fees and expenses that a client or investor has paid or would have paid in connection with the investment adviser's investment advisory services to the relevant portfolio, including, advisory fees, advisory fees paid to underlying investment vehicles, and payments by the investment adviser for which the client or investor reimburses the investment adviser. Net performance does not reflect the exclusion of custodian fees paid to a bank or other third-party organization for safekeeping funds and securities.

What are the risks and what could I get in return?

Risk indicator





The risk indicator assumes you keep the product for the Recommended Holding Period of 5 years. The actual risk can vary significantly if you cash in at an early stage and you may get back less.

The summary risk indicator is a guide to the level of risk of this product compared to other products. It shows how likely it is that the product will lose money because of movements in the markets or because the Portfolio is not able to pay you.

We have classified this Portfolio as 5 out of 7, which is a medium-high risk class. This rates the potential losses from future performance at a medium-high level, and poor market conditions will likely impact the Portfolio's capacity to pay you.

Be aware of currency risk. In some circumstances, you may receive payments in a different currency, so the final return you will get depend on the exchange rate between the two currencies. This risk is not considered in the indicator shown above.

Other Material Risks relevant to the Portfolio not included in the summary risk indicator are set out in the Prospectus.

This product does not include any protection from future market performance so you could lose some or all of your investment.

If the Fund is not able to pay you what is owed, you could lose your entire investment.

Complete information on the risks of investing in the fund are set out in the fund's prospectus.

Fund Ch	naracteristics	
1.	Investment Objective	The Goldman Sachs Global Millennials Equity Portfolio seeks long-term capital appreciation through an actively managed portfolio investing across all regions, sectors and market caps in order to effectively capture the widespread impact of Millennials generation. The portfolio invests in fundamentally solid companies that are aligning business models to service the tech-enabled consumption habits of the millennial generation. By carefully evaluating the quality of each business and investing at a reasonable valuation, we believe we can give our clients thoughtful exposure to the 'Millennial Effect', creating a well-diversified portfolio capable of generating wealth over the long-term. The investment objective is to deliver strong absolute and relative returns in all types of markets as well as across all leading indices.
2.	Investment Policy	Millennials are individuals born between 1980 and 1999. With over 2.3 billion people worldwide, they are one of the largest and most educated population cohort in history. Brought up during a time of immense technological innovation and economic change, Millennials think differently about their spending habits. Now well established in the global workforce, they are set to have a profound and lasting impact on businesses and markets. As millennials have entered their prime earning / spending years, they have become the world's most important consumer force reshaping spending patterns across global industries. This disruption is creating powerful, long-term, secular growth opportunities for investors which we call the 'Millennial Effect'. The Goldman Sachs Global Millennials Equity Portfolio offers a thoughtful way of gaining exposure to the 'Millennial Effect' through an actively managed portfolio investing across all regions, sectors and market caps in order to effectively capture the widespread impact of this generation. The portfolio invests in fundamentally solid companies that are aligning business models to service the techenabled consumption habits of the millennial generation. By carefully evaluating the quality of each business and investing at a reasonable valuation, we believe we can give our clients thoughtful exposure to the 'Millennial Effect', creating a well-diversified portfolio capable of generating wealth over the long-term.
3.	Type of Assets in Which Fund May Invest	Equities across all regions, sectors and market caps
4.	Actively or Not Actively Managed Against Benchmark + Degree of Freedom from Benchmark	Actively managed with a target tracking error of 500-700 bps
5.	Leverage	NA
6.	SFDR Classification	Article 8

IMPORTANT INFORMATION

Risk Considerations:

Equity investments are subject to market risk, which means that the value of the securities in which it invests may go up or down in response to the prospects of individual companies, particular sectors and/or general economic conditions. Different investment styles (e.g., "growth" and "value") tend to shift in and out of favor, and, at times, the strategy may underperform other strategies that invest in similar asset classes. The market capitalization of a company may also involve greater risks (e.g. "small" or "mid" cap companies) than those associated with larger, more established companies and may be subject to more abrupt or erratic price movements, in addition to lower liquidity.

The risk of foreign currency exchange rate fluctuations may cause the value of securities denominated in such foreign currency to decline in value. Currency exchange rates may fluctuate significantly over short periods of time. These risks may be more pronounced for investments in securities of issuers located in, or otherwise economically tied to, emerging countries. If applicable, investment techniques used to attempt to reduce the risk of currency movements (hedging), may not be effective. Hedging also involves additional risks associated with derivatives.

The strategy's use of derivatives (including options, forwards, swaps, options on swaps, structured securities and other derivative instruments) may result in losses. These instruments, which may pose risks in addition to and greater than those associated with investing directly in securities, currencies or other instruments, may be less liquid, volatile, difficult to price, and leveraged so that small changes in the value of the underlying instruments may produce disproportionate losses.

Emerging markets investments may be less liquid and are subject to greater risk than developed market investments as a result of, but not limited to, the following: inadequate regulations, volatile securities markets, adverse exchange rates, and social, political, military, regulatory, economic or environmental developments, or natural disasters.

Environmental, Social and Governance ("ESG") strategies may take risks or eliminate exposures found in other strategies or broad market benchmarks that may cause performance to diverge from the performance of these other strategies or market benchmarks. ESG strategies will be subject to the risks associated with their underlying investments' asset classes. Further, the demand within certain markets or sectors that an ESG strategy targets may not develop as forecasted or may develop more slowly than anticipated.

International securities may be more volatile and less liquid and are subject to the risks of adverse economic or political developments. International securities are subject to greater risk of loss as a result of, but not limited to, the following: inadequate regulations, volatile securities markets, adverse exchange rates, and social, political, military, regulatory, economic or environmental developments, or natural disasters.

Investors in the Goldman Sachs Global Absolute Return Portfolio, Goldman Sachs Global Equity Partners Portfolio, Goldman Sachs Global Millennials Equity Portfolio, Goldman Sachs Global Real Estate Equity Portfolio, Goldman Sachs Japan Equity Partners Portfolio, Goldman Sachs US Real Estate Balanced Portfolio or Goldman Sachs Absolute Return Tracker Portfolio should note the NAV is likely to show a high volatility due to the fund's investment policies or portfolio management techniques.

Diversification does not protect an investor from market risk and does not ensure a profit.

Disclosures:

This material is provided at your request solely for your use.

This material is provided at your request for informational purposes only. It is not an offer or solicitation to buy or sell any securities.

THIS MATERIAL DOES NOT CONSTITUTE AN OFFER OR SOLICITATION IN ANY JURISDICTION WHERE OR TO ANY PERSON TO WHOM IT WOULD BE UNAUTHORIZED OR UNLAWFUL TO DO SO.

Neither MSCI nor any other party involved in or related to compiling, computing, or creating the MSCI data makes any express or implied warranties or representations with respect to such data (or the results to be obtained by the use thereof), and all such parties hereby expressly disclaim all warranties of originality, accuracy, completeness, merchantability, or fitness for a particular purpose with respect to any of such data. Without limiting any of the foregoing, in no event shall MSCI, any of its affiliates or any third party involved in or related to compiling, computing or creating the data have any liability for any direct, indirect, special, punitive, consequential or any other damages (including lost profits) even if notified of the possibility of such damages. No further distribution or dissemination of the MSCI data is permitted without MSCI's express written consent.

Prospective investors should inform themselves as to any applicable legal requirements and taxation and exchange control regulations in the countries of their citizenship, residence or domicile which might be relevant.

This material is provided for informational purposes only and should not be construed as investment advice or an offer or solicitation to buy or sell securities. This material is not intended to be used as a general guide to investing, or as a source of any specific investment recommendations, and makes no implied or express recommendations concerning the manner in which any client's account should or would be handled, as appropriate investment strategies depend upon the client's investment objectives.

This information discusses general market activity, industry or sector trends, or other broad-based economic, market or political conditions and should not be construed as research or investment advice. This material has been prepared by Goldman Sachs Asset Management and is not financial research nor a product of Goldman Sachs Global Investment Research (GIR). It was not prepared in compliance with applicable provisions of law designed to promote the independence of financial analysis and is not subject to a prohibition on trading following the distribution of financial research. The views and opinions expressed may differ from those of Goldman Sachs Global Investment Research or other departments or divisions of Goldman Sachs and its affiliates. Investors are urged to consult with their financial advisors before buying or selling any securities. This information may not be current and Goldman Sachs Asset Management has no obligation to provide any updates or changes.

Although certain information has been obtained from sources believed to be reliable, we do not guarantee its accuracy, completeness or fairness. We have relied upon and assumed without independent verification, the accuracy and completeness of all information available from public sources.

Views and opinions expressed are for informational purposes only and do not constitute a recommendation by Goldman Sachs Asset Management to buy, sell, or hold any security. Views and opinions are current as of the date of this presentation and may be subject to change, they should not be construed as investment advice.

Goldman Sachs Global Millennials Equity Portfolio

Documents providing further detailed information about the fund/s, including the articles of incorporation, prospectus, supplement and the Key Information Document (KID) or UK Key Investor Information Document (KIID) (as applicable), annual/semi-annual report (as applicable), and a summary of your investor rights, are available free of charge in English language and as required, in your local language by navigating to your local language landing page via www.gsam.com/responsible-investing and also from the fund's paying and information agents. If GSAM B.V., the management company, decides to terminate its arrangement for marketing the fund/s in any EEA country where it is registered for sale, it will do so in accordance with the relevant UCITS rules. Information about investor rights and collective redress mechanisms are available on www.gsam.com/responsible-investing (section Policies & Governance).

Offering Documents

This material is provided at your request for informational purposes only and does not constitute a solicitation in any jurisdiction in which such a solicitation is unlawful or to any person to whom it is unlawful. It only contains selected information with regards to the fund and does not constitute an offer to buy shares in the fund. Prior to an investment, prospective investors should carefully read the latest Key Information Document (KID) or UK Key Investor Information Document (KIID) (as applicable) as well as the offering documentation, including but not limited to the fund's prospectus which contains inter alia a comprehensive disclosure of applicable risks.

Distribution of Shares

Shares of the fund may not be registered for public distribution in a number of jurisdictions (including but not limited to any Latin American, African or Asian countries). Therefore, the shares of the fund must not be marketed or offered in or to residents of any such jurisdictions unless such marketing or offering is made in compliance with applicable exemptions for the private placement of collective investment schemes and other applicable jurisdictional rules and regulations.

Investment Advice and Potential Loss

Financial advisers generally suggest a diversified portfolio of investments. The fund described herein does not represent a diversified investment by itself. This material must not be construed as investment or tax advice. Prospective investors should consult their financial and tax adviser before investing in order to determine whether an investment would be suitable for them. An investor should only invest if he/she has the necessary financial resources to bear a complete loss of this investment.

Swing Pricing

Please note that the fund operates a swing pricing policy. Investors should be aware that from time to time this may result in the fund performing differently compared to the reference benchmark based solely on the effect of swing pricing rather than price developments of underlying instruments

The Global Industry Classification Standard (GICS) was developed by and is the exclusive property and a service mark of Morgan Stanley Capital International Inc. (MSCI) and Standard & Poor's, a division of The McGraw-Hill Companies, Inc. (S&P) and is licensed for use by Goldman Sachs. Neither MSCI, S&P nor any other party involved in making or compiling the GICS or any GICS classifications makes any express or implied warranties or representations with respect to such standard or classification (or the results to be obtained by the use thereof), and all such parties hereby expressly disclaim all warranties of originality, accuracy, completeness, merchantability or fitness for a particular purpose with respect to any of such standard or classification. Without limiting any of the foregoing, in no event shall MSCI, S&P, any of their affiliates or any third party involved in making or compiling the GICS or any GICS classifications have any liability for any direct, indirect, special, punitive, consequential or any other damages (including lost profits) even if notified of the possibility of such damages.

Emerging markets securities may be less liquid and more volatile and are subject to a number of additional risks, including but not limited to currency fluctuations and political instability. Diversification does not protect an investor from market risk and does not ensure a profit.

Past performance does not predict future returns. The value of investments and the income derived from investments will fluctuate and can go down as well as up. A loss of principal may occur.

Index Benchmarks

Indices are unmanaged. The figures for the index reflect the reinvestment of all income or dividends, as applicable, but do not reflect the deduction of any fees or expenses which would reduce returns. Investors cannot invest directly in indices.

The indices referenced herein have been selected because they are well known, easily recognized by investors, and reflect those indices that the Investment Manager believes, in part based on industry practice, provide a suitable benchmark against which to evaluate the investment or broader market described herein. The exclusion of "failed" or closed hedge funds may mean that each index overstates the performance of hedge funds generally.

References to indices, benchmarks or other measures of relative market performance over a specified period of time are provided for your information only and do not imply that the portfolio will achieve similar results. The index composition may not reflect the manner in which a portfolio is constructed. While an adviser seeks to design a portfolio which reflects appropriate risk and return features, portfolio characteristics may deviate from those of the benchmark.

An investor should only invest if he/she has the necessary financial resources to bear a complete loss of this investment.

Capital is at risk.

THESE MATERIALS ARE PROVIDED SOLELY ON THE BASIS THAT THEY WILL NOT CONSTITUTE INVESTMENT ADVICE AND WILL NOT FORM A PRIMARY BASIS FOR ANY PERSON'S OR PLAN'S INVESTMENT DECISIONS, AND GOLDMAN SACHS IS NOT A FIDUCIARY WITH RESPECT TO ANY PERSON OR PLAN BY REASON OF PROVIDING THE MATERIAL OR CONTENT HEREIN. PLAN FIDUCIARIES SHOULD CONSIDER THEIR OWN CIRCUMSTANCES IN ASSESSING ANY POTENTIAL INVESTMENT COURSE OF ACTION.

Please note that for the purposes of the European Sustainable Finance Disclosure Regulation ("SFDR"), the product is an Article 8 product that promotes environmental and social characteristics. Please note that this material includes certain information on Goldman Sachs's sustainability practices and track record, at an organizational and investment team level, which may not necessarily be reflected in the portfolio. Please refer to the offering documents of any product(s) prior to investment, for details on how and the extent to which the product(s) takes ESG considerations into account on a binding or non-binding basis.

This material contains information that discusses general market activity, industry or sector trends, or other broad-based economic, market or political conditions. It also pertains to past performance or is the basis for previously-made discretionary investment decisions. This information should not be construed as a current recommendation, research or investment advice. It should not be assumed that any investment decisions shown will prove to be profitable, or that any investment decisions made in the future will be profitable or will equal the performance of investments discussed herein. Any mention of an investment decision is intended only to illustrate our investment approach and/or strategy, and is not indicative of the performance of our strategy as a whole. Any such illustration is not necessarily representative of other investment decisions.

Goldman Sachs Global Millennials Equity Portfolio

This material has been prepared by Goldman Sachs Asset Management and is not financial research nor a product of Goldman Sachs Global Investment Research. It was not prepared in compliance with applicable provisions of law designed to promote the independence of financial analysis and is not subject to a prohibition on trading following the distribution of financial research. The views and opinions expressed may differ from the views and opinions expressed by Goldman Sachs Global Investment Research or other departments or divisions of Goldman Sachs and its affiliates. Investors are urged to consult with their financial advisors before buying or selling any securities. This information should not be relied upon in making an investment decision. Goldman Sachs Asset Management has no obligation to provide any updates or changes.

Portfolio Holdings may not be representative of current or future investments. The securities discussed may not represent all of the portfolio's holdings and may represent only a small percentage of the strategy's portfolio holdings. Future portfolio holdings may not be profitable.

Economic and market forecasts presented herein reflect a series of assumptions and judgments as of the date of this presentation and are subject to change without notice. These forecasts do not take into account the specific investment objectives, restrictions, tax and financial situation or other needs of any specific client. Actual data will vary and may not be reflected here. These forecasts are subject to high levels of uncertainty that may affect actual performance. Accordingly, these forecasts should be viewed as merely representative of a broad range of possible outcomes. These forecasts are estimated, based on assumptions, and are subject to significant revision and may change materially as economic and market conditions change. Goldman Sachs has no obligation to provide updates or changes to these forecasts. Case studies and examples are for illustrative purposes only.

This material is provided for informational purposes only and should not be construed as investment advice or an offer or solicitation to buy or sell securities. This material is not intended to be used as a general guide to investing, or as a source of any specific investment recommendations, and makes no implied or express recommendations concerning the manner in which any client's account should or would be handled, as appropriate investment strategies depend upon the client's investment objectives.

In the United Kingdom, this material is a financial promotion and has been approved by Goldman Sachs International, which is authorised by the Prudential Regulation Authority and regulated by the Financial Conduct Authority and the Prudential Regulation Authority.

Confidentiality

No part of this material may, without Goldman Sachs Asset Management's prior written consent, be (i) copied, photocopied or duplicated in any form, by any means, or (ii) distributed to any person that is not an employee, officer, director, or authorized agent of the recipient.

© 2024 Goldman Sachs. All rights reserved. Compliance Code: 372078-OTU-2033996 / 373385-TMPL-06/2024-2044414

Disclaimer

The **Goldman Sachs Global Millennials Equity Portfolio** is registered and approved under section 65 of the Collective Investment Schemes Control Act 45 of 2002.

Collective Investment Schemes in Securities (CIS) should be considered as medium to long-term investments. The value may go up as well as down and past performance is not necessarily a guide to future performance. CIS are traded at the ruling price and can engage in scrip lending and borrowing. A schedule of fees, charges and maximum commissions is available on request from the Manager. A CIS may be closed to new investors in order for it to be managed more efficiently in accordance with its mandate. There is no guarantee in respect of capital or returns in a portfolio. Performance has been calculated using net NAV to NAV numbers with income reinvested. The performance for each period shown reflects the return for investors who have been fully invested for that period. Individual investor performance may differ as a result of initial fees, the actual investment date, the date of reinvestments and dividend withholding tax. Full performance calculations are available from the manager on request. Annualised performance shows longer term performance rescaled to a 1-year period. Annualised performance is the average return per year over the period. Actual annual figures are available to the investor on request. Highest and lowest is returns for any 1 year over the period since inception have been shown. NAV is the net asset value represents the assets of a Fund less its liabilities. Representative Office: Prescient Management Company (RF) (Pty) Ltd is registered and approved under the Collective Investment Schemes Control Act (No.45 of 2002). For any additional information such as fund prices, fees, brochures, minimum disclosure documents and application forms please go to www.gs.com.